

# Daily Derivatives & Market Report

#### **CONTENTS**

Page No.	Particulars
2	Market Summary
3	Nifty Futures – Derivatives Snap
4	Bank Nifty Futures – Derivatives Snap
5	Activity in Nifty Options
6	What do Nifty Technical suggest
7	Derivative Analysis
8	Disclaimer

# Index Trend Analysis

Pivot(Daily)	Close	S2	S1	Pivot	R1	R2	Daily	Weekly	Monthly
Nifty	9521	9415	9468	9502	9555	9589	Buy	Sell	Sell
Sensex	30922	30571	30746	30856	31031	31141	Buy	Sell	Buy
Nifty Futures	9517	9422	9470	9499	9547	9577	Buy	Sell	Buy
Bank Nifty	23211	22896	23054	23154	23311	23412	Buy	Sell	Buy
CNX IT	10155	10031	10093	10133	10195	10236	Buy	Sell	Sell



### Market Summary

Domestic Indices	Close	Points	% Chg
SENSEX	30921.6	64.09	0.21
NIFTY	9520.9	16.8	0.18
MIDCAP	14644.5	91.99	0.63
SMLCAP	15410.5	100.3	0.66
BSEFMC	10428.2	228.5	2.24
AUTO	23408.2	-75.17	-0.32
POWER	2225.5	12.49	0.56
REALTY	2043.2	-10.38	-0.51
BSE IT	9833.5	55.06	0.56
BANKEX	26277.9	0.40	0.00
OILGAS	13202.6	-9.93	-0.08
METAL	11374.1	-4.75	-0.04

Currency Futures	Close	Pre. Pts	% Chg
27-July-17 EUR-INR	73.99	73.83	0.25
27-July-17 USD-INR	64.86	64.81	0.05
27-July-17 GBP-INR	84.11	83.18	1.08
27-July-17 JPY-INR	57.62	57.91	-0.50

Advance/ Decline	Adv	Dec	Un Ch.
NSE	828	823	78
BSE	1319	1247	185

FII/DII Capital Mkt*	Buy	Sell	Net
FII	4385	4546	(160)
DII	3250	2055	1196

\*NOTE: - FII AND DII data figure is provisional

#### Market Commentary

Indian equity markets started the session on a sluggish note but managed to eke out some gains by the end of trade, as the benchmark indices clawed back into the green terrain in the last leg of trade on getting some supportive leads from the European markets. The session largely remained characterized by choppiness as investors remained cautious ahead of the landmark tax reform Goods and Services Tax (GST), which is set to launch today midnight. The indices ended the month of June in negative, first monthly loss this year.

On the global front, Asian equity markets ended mostly lower on Friday, as major central banks signalled that the era of cheap money was coming to an end, which hurt both U.S. markets overnight. Japanese shares hit two-week lows, with a stronger yen, weak overnight cues from Wall Street and mixed economic reports weighing on sentiment. While consumer price inflation rose for the fifth straight month in May, consumer spending remained tepid, the jobless rate ticked higher and industrial output slipped back into contraction, adding to underlying risks. Further, Hong Kong shares closed down, tracking weak global markets, but recorded their sixth straight monthly gain on expectations of supportive measures from Beijing at the 20th anniversary of Hong Kong's handover to China on July 1. Meanwhile, European stocks edged higher Friday, with technology and consumer-related shares on the mend after a hefty selloff, but the region's benchmark was still on track to finish June in the red.

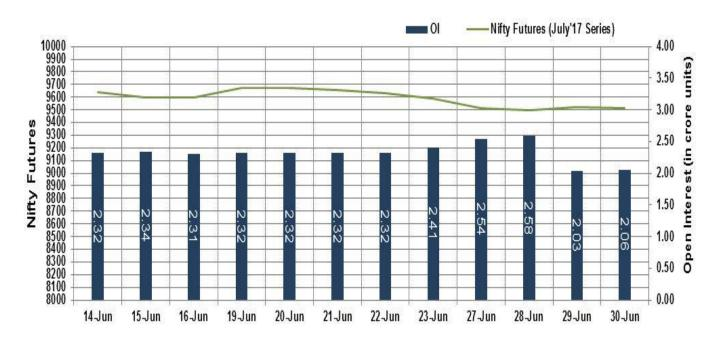
## Market Turnover & FII Derivative Data

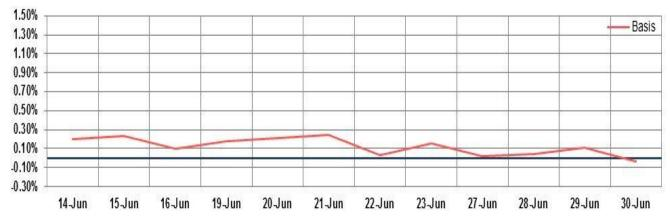
Market TO	Current	Previous	Net%
BSE CASH	3080	3956	(22)
NSE CASH	23336	29698	(21)
NSE FO	312509	1379441	(77)

FII Derivatives	Buy	Sell	Net
Ind. Futures	1237	1877	(640)
Ind. Options	36885	34989	1897
Stk. Futures	7653	6668	984
Stk. Options	3862	3716	146



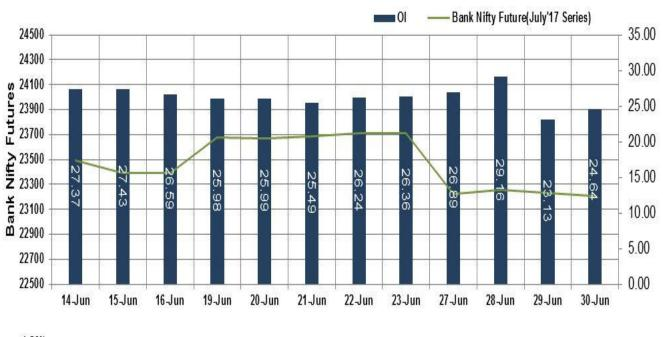
# Nifty Futures

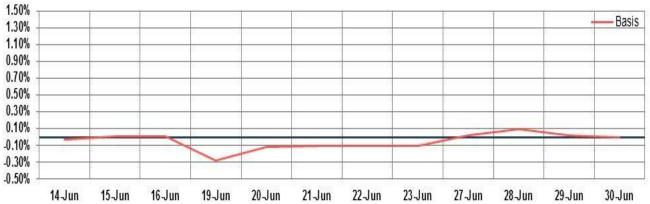




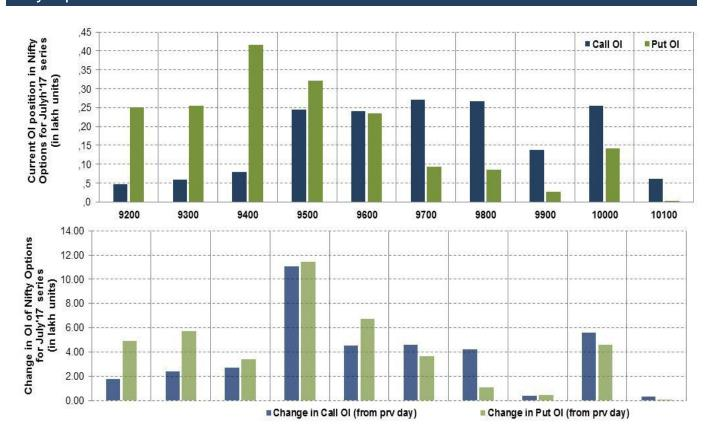


# Bank Nifty Futures





## Nifty Options



Note – Change in OI of Nifty Options refers to change from previous trading day Source-NSE, SIHL Derivatives Research (Institutional Equities)

- → Among Nifty calls 9,700 SP from the July month expiry was the most active call with an addition of 0.81 million in open interest.
- → Among Nifty puts, 9,400 SP from the July month expiry was the most active put with an addition of 0.88 million open interests.
- $\rightarrow$  The maximum OI outstanding for Calls was at 9,700 SP (3.52mn) and that for Puts was at 9,400 SP (5.04mn).



# Nifty Technical & Indices Levels



Nifty Cash prices have settled at 9520.9 up by 0.18% from its previous close. On the upper side it has resistance of 9550 and 9600 levels, while lower side it has support of 9450 and 9400 levels. Intraday traders should be cautious and take position accordingly.



Fresh Longs <b>↑</b> Open Interest <b>↑</b> Pr							
Script	Prev. OI	Cur. OI	% Chg. OI	LTP	Price % Chg		
INFIBEAM	1,070,800	1,329,200	24.13	1115.15	7.39		
GODFRYPHLP	508,500	590,000	16.03	1269.50	3.51		
BEML	1,858,200	2,091,600	12.56	1535.85	5.05		
TITAN	3,492,000	3,915,000	12.11	523.55	2.25		
Short-Covering <b>↓</b> Open Interest	Price						
Script	Prev. OI	Cur. OI	% Chg. OI	LTP	Price % Chg		
ABIRLANUVO	901,600	863,200	-4.26	1864.70	1.97		
BERGEPAINT	1,214,400	1,161,600	-4.35	245.65	2.89		
PTC	12,472,000	11,864,000	-4.87	96.70	1.42		
M&MFIN	10,295,000	9,372,500	-8.96	343.15	0.79		
Fresh Shorts ↑ Open Interest ↓ P	Fresh Shorts ↑ Open Interest → Price						
Script	Prev. OI	Cur. OI	% Chg. OI	LTP	Price % Chg		
INDIGO	1,023,600	1,544,400	50.88	1169.10	-4.58		
OIL	2,093,784	2,569,644	22.73	261.15	-2.34		
IBREALEST	24,740,000	30,120,000	21.75	201.40	-4.55		
HDIL	26,616,000	30,224,000	13.56	85.65	-2.84		
Long Unwinding   ◆ Open Interest	<b>→</b> Price						
Script	Prev. OI	Cur. OI	% Chg. OI	LTP	Price % Chg		
RELIANCE	10,782,000	10,514,000	-2.49	1376.25	-1.09		
IBULHSGFIN	12,003,200	11,699,200	-2.53	1079.40	-1.86		
HDFC	8,239,000	8,021,000	-2.65	1607.00	-1.13		
GAIL	12,330,000	11,944,000	-3.13	362.80	-0.38		

#### Disclaimer:

The Information provided by SMS or in newsletter or in any document has been prepared by Shah Investor's Home Ltd (SIHL). The Information provided by SMS or in newsletter does not constitute an offer or solicitation for the purchase or sale of any financial instrument or as an official confirmation of any transaction. The information contained herein is from publicly available data or other sources believed to be reliable, but we do not represent that it is accurate or complete and it should not be relied on as such. SIHL or any of its affiliates/ group companies shall not be in any way responsible for any loss or damage that may arise to any person from any inadvertent error in the information contained in this report or SMS. This Information provided by SMS, reports or in newsletter is provided for assistance only and is not intended to be and must not alone be taken as the basis for an investment decision. The user assumes the entire risk of any use made of this information. Each recipient of this Information provided by SMS, report or in newsletter should make such investigation as it deems necessary to arrive at an independent evaluation of an investment in the securities of companies referred to in this information provided by SMS, report or in newsletter (including the merits and risks involved), and should consult his own advisors to determine the merits and risks of such investment. The investment discussed or views expressed may not be suitable for all investors. This information is strictly confidential and is being furnished to you solely for your information.

The information should not be reproduced or redistributed or passed on directly or indirectly in any form to any other person or published, copied, in whole or in part, for any purpose. The information provided by report or SMS is not directed or intended for distribution to, or use by, any person or entity who is a citizen or resident of or located in any locality, state, country or other jurisdiction, where such distribution, publication, availability or use would be contrary to law, regulation or which would subject SIHL and affiliates/ group companies to any registration or licensing requirements within such jurisdiction. The distribution of this Information provided by SMS or in newsletter in certain jurisdictions may be restricted by law, and persons in whose possession this Information provided by SMS or in newsletter comes, should inform themselves about and observe, any such restrictions. The information given or Information provided by SMS, report or in newsletter is as of the date of the issue date of report or the date on which SMS provided and there can be no assurance that future results or events will be consistent with this information. This information is subject to change without any prior notice. SIHL reserves the right to make modifications and alterations to this statement as may be required from time to time. However, SIHL is under no obligation to update or keep the information current.

Nevertheless, SIHL is committed to providing independent and transparent recommendation to its client and would be happy to provide any information in response to specific client queries. Neither SIHL nor any of its affiliates, group companies, directors, employees, agents or representatives shall be liable for any damages whether direct, indirect, special or consequential including lost revenue or lost profits that may arise from or in connection with the use of the information. Past performance is not necessarily a guide to future performance. The disclosures of interest statements incorporated in the Information provided by SMS, report or in newsletter are provided solely to enhance the transparency and should not be treated as endorsement of the views expressed in the report. The analyst for this report certifies that all of the views expressed in this report accurately reflect his or her personal views about the subject company or companies and its or their securities, and no part of his or her compensation was, is or will be, directly or indirectly related to specific recommendations or views expressed in this report.

#### About Us:

Shah Investor's Home Ltd (SIHL) is an ISO 9001:2008 Certified financial Services Company established in 1994 at Ahmadabad, Gujarat. Customer satisfaction is guaranteed through our diversified product portfolio, professional management and customer first attitude. SIHL was the first broking house in Gujarat with membership in National Securities Depository Ltd (NSDL) and was the first broking name providing services in NSE F&O in Ahmedabad. Today, SIHL ranks among the top most players in Gujarat in retail stock broking area with 45 branches, 350 franchisee across India and providing service to more than 1,25,000 clients.